

RDHOU Series

Recessed housing for new construction

Fixture Type:

Project Name

Location:

Date:

Features

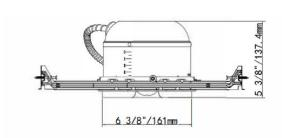
- -4"/6" Recessed housing rated IC for new construction only.
- -Air-tight standard. Tested to meet current energy codes. Steel housing with wire nuts for installation in existing plaster, sheet rock or mechanical ceiling. Heavy gauge galvanized steel raceway arm.
- -Hook and hang snap on J-box doors for easy access.
- -Quick disconnect provided for power connection to the LED modules.
- -Suitable for damp location.

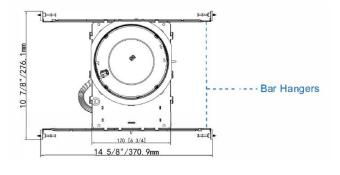




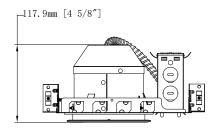


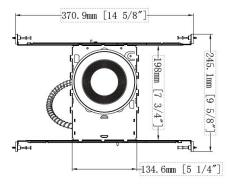
6 Inch





4 Inch





Ordering Guide

Example: RD-HOUSING - 4INCH

