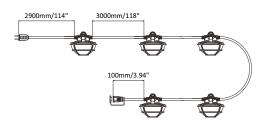
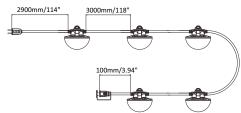
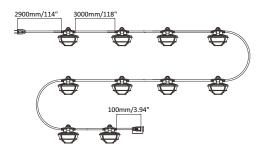
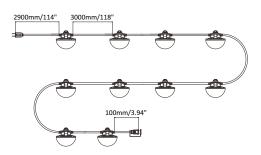


LED String Work Light









BASIC INFO

| Watt | Lamp Quantity | Lumen | Length | ССТ | Voltage | CRI | Beam Angle | IP Rating |
|------|---------------|---------|--------|-------|---------|-----|------------|-----------------|
| 65W | 5pcs | 8000LM | 50ft | 5000K | AC120V | >80 | 270° | Wet Location |
| 130W | 10pcs | 16000LM | 100ft | | | | | |

Application:

Suitable for construction sites or any other location requiring temporary light string

BASIC INFO

- · Make sure the distances between live part of the device and metal parts are enough to prevent any insulation beaking.
- · Before installation and maintenance of the device, please disconnect the power to prevent electric shock.
- · The LED temporary light string must be installed in an appropriate environment, operating in hash environments may shorten the lifespan or even damage the device.
- · Please keep the device away from any corrosive substance, clean with dry cloth only.
- · To ensure personal safety, please make sure the device is staying firmly and securely when install on high places.

LINKABLE

65W - For only use with this product connect up to 6 bunches

 $130\mbox{W}$ - For only use with this product connect up to 3 bunches