

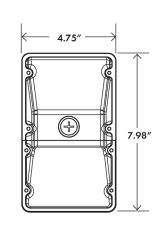
WM1 Series LED Security Wall Mount

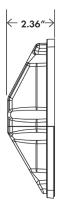
# Features

- -3CCT color temperature adjustable wall mount.
- -Protective polycarbonate lens front covers the LEDs.
- -Rugged die cast aluminum housing with standard dark bronze finish.
- -Front cover is impact-resitant polycarbonate which is fully gasketed.
- -Easy wall mount installation.
- -Photocell pre-installed.



# Dimensions





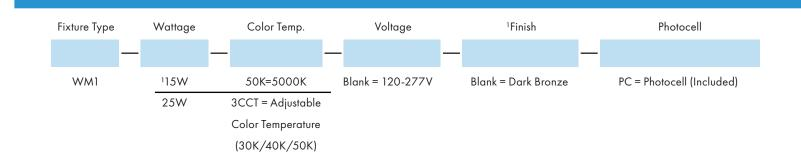


# **Product Performance Standard**

Size	7.98 in x 4.75 in x 2.36in	Power Factor	90%	
Weight	2 lb	Life Span	50,000 Hrs	
IP Rate	IP65	Dimmable	1-10V Dimmable	
Color Temp	3CCT 30K/40K/50K	Efficacy	up to 127 lm/W	
CRI	80	Warranty	5 Years	
Input Voltage	120-277V	Ambient Operation Temperature	-30C° (-22°F) ~ 45° (113°F)	

# Ordering Guide

### Example: WM1 25W 3CCT



Notes: 1. 15W is only available in single color temperature only.

## Fixture Type:

**Project Name** 

Location:

Date:



WM1 Series LED Security Wall Mount

# Fixture Type:

**Project Name** 

Location:

Date:

# **Product Information**

	5000K		
WATTAGE	LUMEN	EFFICACY	
15W	2100lm	140lm/W	

	3000K		40	4000K		5000K	
WATTAGE	LUMEN	EFFICACY	LUMEN	EFFICACY	LUMEN	EFFICACY	
25W	2807lm	112lm/W	3045lm	127lm/W	2952lm	119lm/W	

## Photocell



#### Internal Button Photocell (Included)

- Internal Photocell is pre installed

- Come with the photocell cover to disable the function.

For the accessories detail, please visit www. lironlighting.com/product\_categories/add-on-accessories