

SHB Series Saturn High Bay

Fixture Type:

Project Name:

Location:

Date:

Features

- Rugged die cast aluminum housing with black polyester powder coat finish
- Sealed design with silicone strip for use in wet location
- 1-10V dimming driver
- High bay photometry distribution with scanttering
- Hook mount, pendant mount, and surface mount available
- Compatible with motion sensor and emergency battery backup













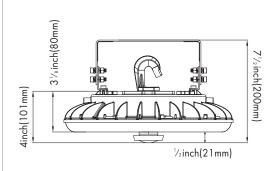


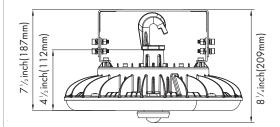


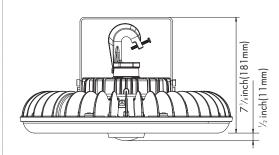
Product Performance Standard

Size	Ø13½" X 7½"L	Power Factor	≥90%	
Weight	6 lb	LED lifespan	50,000 Hrs	
Color Temp	4000K - 5000K	Dimmable	1-10V Dimming	
CRI	80	Warranty	5 Years	
Input Voltage	120-277V	Ambient Operation Temperature	-40C° (-40°F) ~50C °(122°F)	

Dimension







Ordering Guide Example: LEDSHB 190W 50K

Fixture Type	Wattage	Color Temp.	Voltage	Finish	Optional Accessories
_		_			—
LEDSHB	67W	40K=4000K	Blank = 120-277V	Blank =Black	Blank = No Accessories
	97W	50K=5000K			MS = Motion Sensor (BL-PIR-EXT)
	140W				EM = Emergency Batter Backup
	180W				(EMBK-SHB) UBSHB = U - Bracket
	215W				

LEDSHB Rev 4-5-2021 PAGE 1 of 3



SHB Series Saturn High Bay

Fixture Type:	
Project Name:	
Location:	

Date:

Product Information

4000K 5000K **WATTAGE LUMEN EFFICACY LUMEN EFFICACY** 67W 9100lm 136lm/W 9100lm 136lm/W 97W 12300lm 127lm/W 12300lm 136lm/W 140W 17500lm 125lm/W 17500lm 125lm/W 24500lm 136lm/W 24500lm 136lm/W 180W 215W 30000lm 140lm/W 30000lm 140lm/W

Optional Accessories



PIR Motion Sensor

- -SKU: BL-PIR-INT
- -Internal photocell is field installed or pre-installed by request.



Microwave Motion Sensor

- -SKU: BL-810BD-MCW
- -Internal photocell is field installed or pre-installed by request.



Emergency Battery Backup

- -SKU: EMBK-SHB
- -External 8W battery backup is field installed.
- -Delivery 1000 lumen for 90min emergency use.



Emergency Battery Backup

- -SKU: UBSHB
- -Use for surface mounting application.

For the accessories detail, please visit www.lironlighting.com/product_categories/add-on-accessories

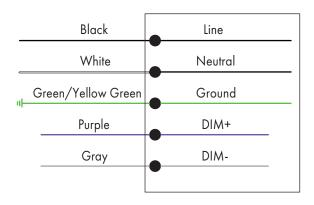




Fixture Type:
Project Name:
Location:
Date:

Wiring Diagram

CORD/ SUPPLY WIRING LUMINAIRE





Scan the QR code or visit www.lironlighting.com/products/ledshb for the complete luminaire installation guide.

14016.		



Note: