

# **PPST Series** Lantern Post Top

## **Fixture Type:**

**Project Name:** 

Location:

Date:

### **Features**

- Traditional style LED Post Top
- Die cast aluminum housing
- Forest lenses
- Black polyester powder coat finish
- CCT adjustable 3000K/4000K/5000K
- 0-10V dimming driver
- Standard  $2^{-3}/_{8}$ " tenon, add-on accessories 3" tenon available
- Compatible with motion sensor and photocell





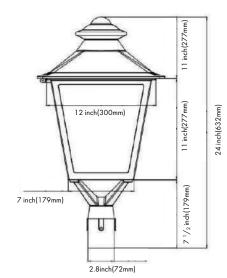






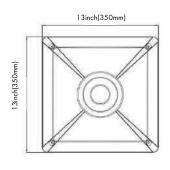


## **Dimension**



## **Product Performance Standard**

Size	24"LX11" W X 7" H	Power Factor	≥90%
Weight	20 lb	LED Lifespan	50,000 Hrs
IP Rate	IP65	Dimmable	0-10V Dimming
Color Temp	3CCT	THD	<20%
CRI	70	Warranty	5 Years
Input Voltage	120-277V	Ambient Operation Temperature	-40C° (-40°F) ~40C°(104°F)



**Ordering Guide Example: LEDPPST 60W 3CCT** 

Fixture Type	Wattage	Color Temp.	Voltage	Finish	Optional Accessories
_				_	_
LEDPPST	30 W 60 W	3CCT = 30K/40K/50K Color Temp. Switchable	Blank = 120-277V	Blank = Black	Blank = No Accessories  PC = Photocell (-ALPC)  MS = Motion Sensor (BL-PIR823-IN)
					PKBRK-3RDAP=

LEDPPST Rev 12-5-2022 PAGE 1 of 3

3 inch tenon adaptor





Fixture Type:
Project Name:
Location:
Date:

#### **Product Information**

	300	00K	400	00K	500	00K
WATTAGE	LUMEN	EFFICACY	LUMEN	EFFICACY	LUMEN	EFFICACY
30W	3400lm	113lm/W	3500lm	114lm/W	3600lm	115lm/W
60W	7000lm	116lm/W	7100lm	117lm/W	7200lm	118lm/W

## **Optional Accessories**



#### Photocell Included

- -SKU: ALPC
- -3 PIN twist lock photocell is pre-installed by request.



#### PIR - Motion Sensor

- -SKU: BL-PIR823-IN
- -Internal PIR Motion Sensor is pre-installed by request.



#### 3 Inch Tenon Adapter

-SKU: PKBRK-3RDAP

For use with Round, non-tapered steel and aluminum poles. Furnished with three 3/8" hex head stainless-steel bolts.

Vertical tenon measures 2-3/8" O.D. Fixtures mounted to this bracket can be adjusted both vertically and horizontally.

For the accessories detail, please visit www.lironlighting.com/product\_categories/add-on-accessories

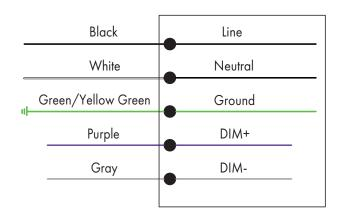




Fixture Type:	
Project Name:	
Location:	
Date:	

## **Wiring Diagram**

CORD/ JOHLE WIRING	CORD/	SUPPLY WIRING	LUMINAIRE
--------------------	-------	---------------	-----------





Scan the QR code or visit www.lironlighting.com/products/ledppst for the complete luminaire installation guide

Note:		

